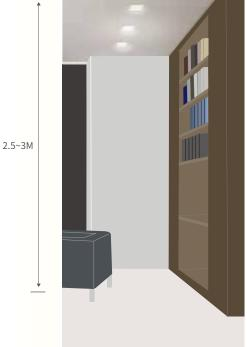




XC384WT







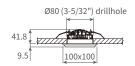
# 12.5W Square LED Down Light & Spotlight XC380, XC384 & XC389

- Power consumption: 12 Vdc 0.8A constant current
- Ideal illumination height: 2.5 ~ 3 meters
- White lighting fixture, solid aluminium
- Drillhole: Ø80mm (Ø3-1/8"), recessed mounting
- $\bullet$  Complete with LED driver 100 ~ 240 Vac 50 / 60 Hz

#### Illustration Model

XC380WT





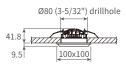
## XC380 12.5W Square LED Down Light

• Diffused

XC380WT-WW	warm white
XC380WT-NW	neutral white
XC380WT-CW	cool white

XC384WT





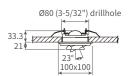
#### XC384 12.5W Square LED Spotlight

• 40° spot, non-swivel

XC384WT-WW	warm white
XC384WT-NW	neutral white
XC384WT-CW	cool white

XC389WT





## XC389 12.5W Square LED Swivel Spotlight

• 24° spot, 23° tilt & 360° swivel

XC389WT-WW	warm white
XC389WT-NW	neutral white
XC389WT-CW	cool white